ETCH

Technical Specifications

ETCH is a mobile whiteboard with multiple surface options including whiteboard, pinboards and shelves for a flexible, productive work environment. The tapered design of ETCH complements the RETREAT product range and nests neatly in between when not in use.

ETCH is available in a variety of combinations including:

- Magnetic Whiteboard
- Pinboard
- Cantilever Planter
- Magnetic Whiteboard / Pinboard
- Magnetic Whiteboard / Cantilever Planter
- Pinboard / Cantilever Planter



Product Data

ETCH WHITEBOARD

Full panel magnetic whiteboard.

Product dimensions

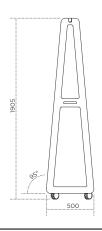
Overall dimensions 1060W x 500/190D x 1905mmH Whiteboard panel 1000W x 1568mmH

Structure

Plywood panels 30mm birch plywood

Whiteboard Magnetic whiteboard substrate

Acoustic inlay PET panel







ETCH PINBOARD

Full panel pinboard.

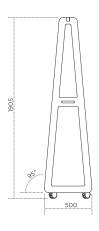
Product dimensions

Overall dimensions 1060W x 500/190D x 1905mmH Pinboard panel 1000W x 1568mmH

Structure

Plywood panels 30mm birch plywood

Pinboard PET panel Acoustic inlay PET panel







Product Data

ETCH HALF WHITEBOARD

Half panel magnetic whiteboard with marker tray. Half panel pinboard.

Product dimensions

Overall dimensions 1060W x 500/190D x 1905mmH

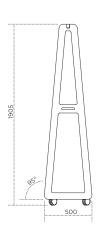
Whiteboard panel 1000W x 840mmH

Structure

Plywood panels 30mm birch plywood

Whiteboard Magnetic whiteboard substrate

Pinboard PET panel Acoustic inlay PET panel







ETCH CANTILEVER PLANTER

Blending ETCH with our 100 ACRE product range we have designed ETCH CANTILEVER PLANTER to provide a whiteboard on one side and a planter panel on the other. Mobile castors provide the option to move the product around the office for flexible team-based task work or to create privacy screening and green walls.

Product dimensions

Overall dimensions $1060W \times 500/190D \times 1905mmH$

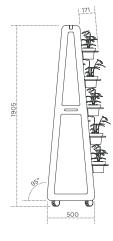
Plywood cantilever panel 1000W x 1568mmH

Pot size 150mm DIA

Structure

Plywood panels 30mm birch plywood

Acoustic inlay PET panel









Product Data & Finishes

Product data - common for all products

PET

100% PET, 60-68% recycled Composition

Greentag certified. Greenrate level: A Sustainability

VOC emission $< 0.004 \text{mg/m}^2/\text{hr}$

Cleaning

PET / Upholstery Refer to product care and maintainence guide Timber Refer to product care and maintainence guide

Timber finishes





Black Stain

Pinboard panel standard finishes











Silica Beige 454 Dune Beige 402 Boulder Grey 442 Granite Grey 452 Slate Blue 365

Pinboard panel seasonal finishes











Otway 458

Davenport 444

Cape Byron 577











Eyre 487

Ruby Gap 269

Wollumbin 550

Grampian 349

Daintree 330

SQUARE BEAR

© Copyright 2021 All Rights Reserved

HEAD OFFICE

Unit 6/80 Jedda Road, Prestons New South Wales 2170, Australia P: +61 (0)2 9189 1444 sales@square-bear.com

SYDNEY SHOWROOM

120 Bourke Street, Woolloomooloo New South Wales 2011, Australia

www.square-bear.com

